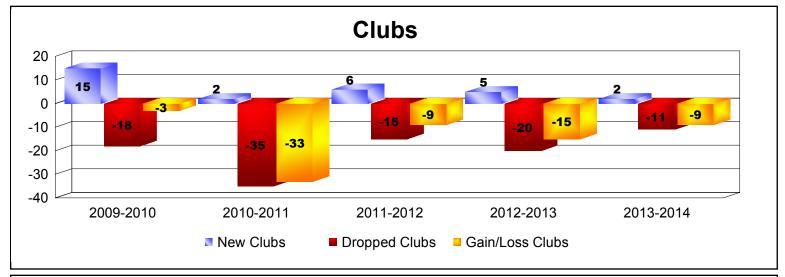
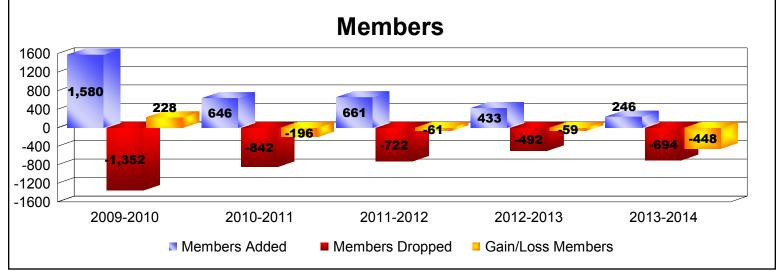
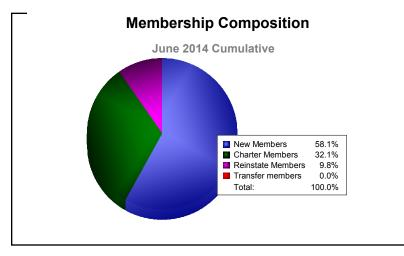
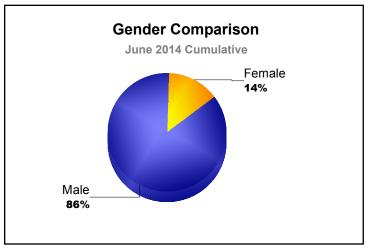
District 305 N1 As of June 2014 Cumulative

Year	New Clubs	Dropped Clubs	Gain/ Loss Clubs	New Members	Charter Members	Reinstate Members	Transfer Members	Total Member Added	Total Members Dropped	Gain/ Loss Members
2009-2010	15	-18	-3	1168	304	92	16	1580	-1352	228
2010-2011	2	-35	-33	434	41	159	12	646	-842	-196
2011-2012	6	-15	-9	396	121	138	6	661	-722	-61
2012-2013	5	-20	-15	243	108	69	13	433	-492	-59
2013-2014	2	-11	-9	143	79	24	0	246	-694	-448
Average	6	-20	-14	477	131	96	9	713	-820	-107









MBR0065 Page 1 of 1 9/2/2014 12:30:14PM